MSAART PATENT APPLICATION NOTES

RADIATOR PLASMOID SYSTEM FOR 2005 FORD FAIRLANE FUTURA

PART TWELVE OF TWENTY

DRAFT 518,400 B KMV BY

MALCOLM V of SCOTLAND | MALCOLM BENDALL
THURSDAY 22ND SEPTEMBER 2022

	A DDI	ICATIONS I	COD A DI	IACMOIDS	EODM AND	FUNCTIONS
_	APPII	ILA HUNS I	-()K A PI	I A SIVICILIS	FLJKIVI ANIJ	FIJING LIGJINS

RADIATOR PLASMOID SYSTEM FOR 2005 FORD FAIRLANE FUTURA

PART ONE



DIAGRAM 272



DIAGRAM 273



DIAGRAM 274



DIAGRAM 275




DIAGRAM 276



DIAGRAM 277



DIAGRAM 278



DIAGRAM 279

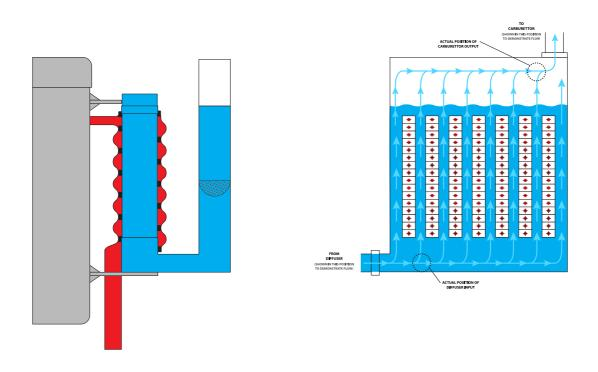




DIAGRAM 280, 281 AND 282

APPLICATIONS FOR A PLASMOIDS	FORM AND FUNCTIONS

RADIATOR PLASMOID SYSTEM FOR 2005 FORD FAIRLANE FUTURA

PART TWO




DIAGRAM 283



DIAGRAM 284




DIAGRAM 285

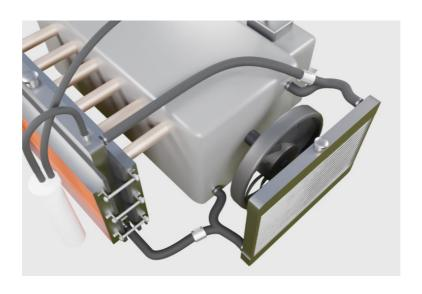


DIAGRAM 286




DIAGRAM 287




DIAGRAM 288




DIAGRAM 289




DIAGRAM 290

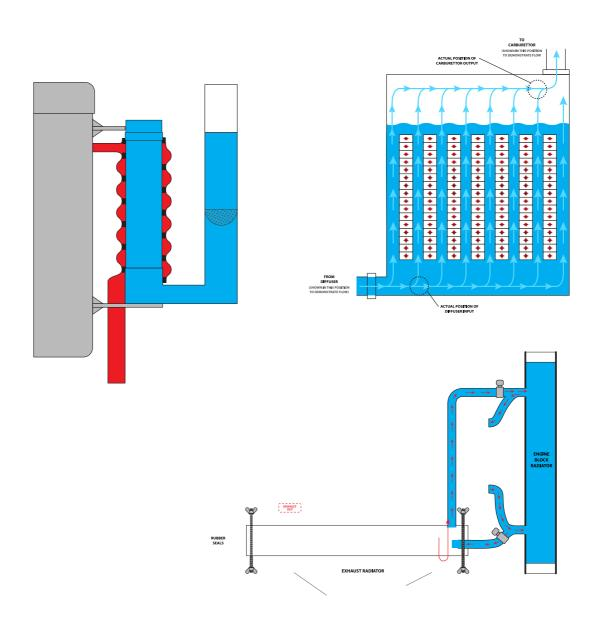


DIAGRAM 291, 292 AND 293

APPLICATIONS FOR A PLASMOIDS FORM AND FUNCTIONS
RADIATOR PLASMOID SYSTEM FOR 2005 FORD FAIRLANE FUTURA

PART THREE




DIAGRAM 294




DIAGRAM 295




DIAGRAM 296




DIAGRAM 297




DIAGRAM 298




DIAGRAM 299




DIAGRAM 300




DIAGRAM 301



DIAGRAM 302


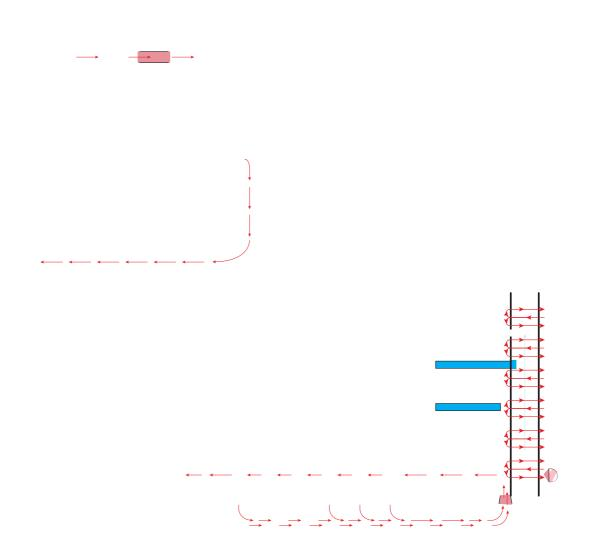


DIAGRAM 303



DIAGRAMS 304, 305 AND 306

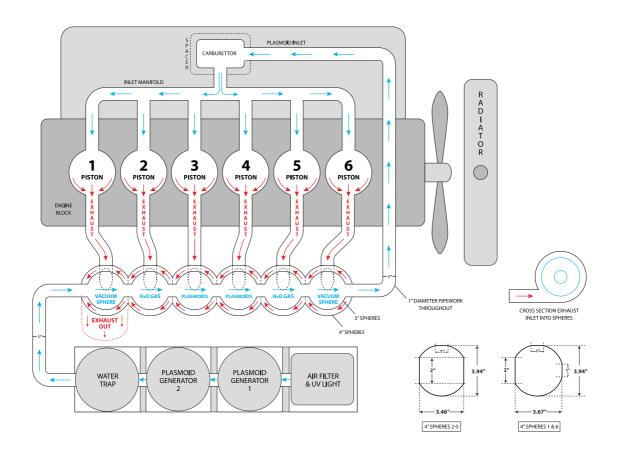


DIAGRAM 307

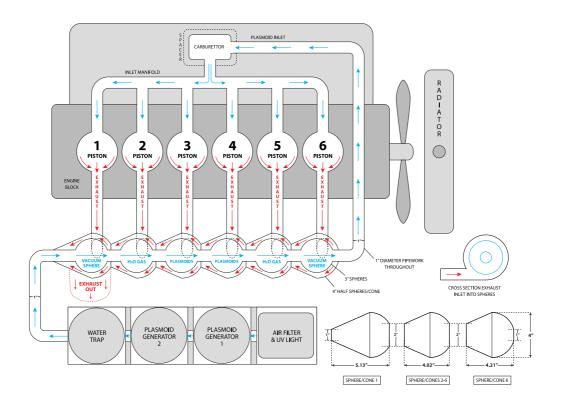


DIAGRAM 308

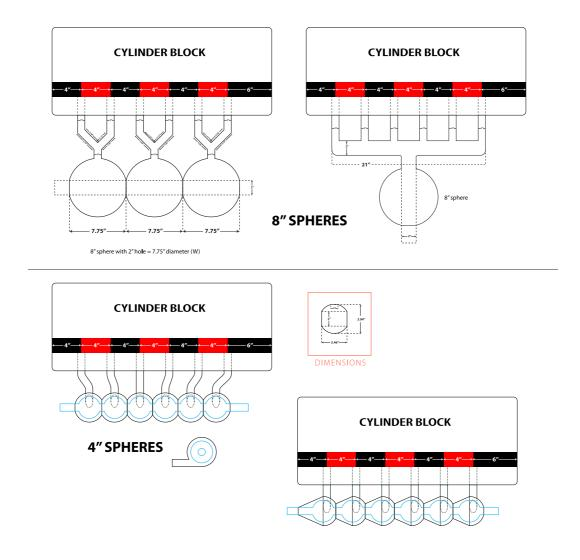


DIAGRAM 309, 310, 311 & 312